August 4, 2006

744 P Street, Sacramento, California 95814

ALL COUNTY LETTER No. 06-15

TO: ALL COUNTY WELFARE DIRECTORS ALL CHILD WELFARE SERVICES PROGRAM MANAGERS CHIEF PROBATION OFFICERS CALIFORNIA INDIAN TRIBES REASON FOR THIS TRANSMITTAL

- State Law Change
 Federal Law or Regulation Change
 Court Order
 Clarification Reguested by
- one or more Counties
- [x] Initiated by CDSS
- SUBJECT: REQUIREMENTS FOR THE INVESTIGATION OF CHILD ABUSE ALLEGATIONS REGARDING PROBATION WARDS IN OUT-OF-HOME PLACEMENT
- REFERENCE: PUBLIC LAW 103-042, CALIFORNIA CODE OF REGULATIONS (CCR) TITLE 11, ARTICLE 3, SECTION 930, ASSEMBLY BILL (AB) 636 (WELFARE AND INSTITUTIONS CODE (W&IC) 10601.2, STATUTES OF 2001), PENAL CODE (PC) SECTION 11166.3, W&IC 241.1, CALIFORNIA DEPARTMENT OF SOCIAL SERVICES MANUAL OF POLICIES AND PROCEDURES (MPP) DIVISION 31-100, MPP DIVISION 31-110 ET SEQ, MPP DIVISION 31-220 ET SEQ, MPP DIVISION 31-125 ET SEQ, MPP DIVISION 23-353, CALIFORNIA PROGRAM IMPROVEMENT PLAN (PIP) SAFETY OUTCOME 1 ITEM 2b, ALL COUNTY LETTER (ACL) No. 03-61, and ACL No. 05-09

The purpose of this ACL is to provide procedures when there has been a report of abuse for a probation ward in out-of-home placement. Please refer to ACL No. 05-09 (issued April 26, 2005) for a discussion of the requirements for reporting, cross reporting, and data entry of reports of child abuse and neglect allegations regarding children in out-of-home placements. The instructions in ACL No. 05-09 and this ACL apply to both Child Welfare Service (CWS) and Probation agencies placing children, including probation wards, in foster care.

As part of California's vision that every child live in a safe, stable, permanent home, Assembly Bill (AB) 636 was enacted in 2001. AB 636 established the California-Children and Family Services Review (C-CFSR), a new outcomes-based review system to ensure the ability to measure change and support child welfare improvements. The statute also required the California Department of Social Services (CDSS) to review all county welfare systems for consistency with federal measures and standards for child and family outcomes. This outcome and accountability system was necessary not only to ensure compliance with federal CFSR measures and standards for child and family outcomes, but to ensure the ability to measure change and support child welfare improvements. One of the federal measures is the rate of abuse in out-of-home care. To ensure accurate data is provided for the next federal review which is tentatively scheduled for late 2007, data on all children who are subjects of suspected abuse and neglect and are placed in out-of-home care must be entered into the Child Welfare Services/Case Management System (CWS/CMS).

INVESTIGATION:

These instructions are a reminder of those given in ACL No. 05-09. Penal Code (PC) Section 11166.3 requires that in each county, coordination of the duties for the investigation of child abuse shall be developed by law enforcement, and the county welfare and probation departments. When an allegation of suspected child abuse or neglect is made regarding a child in a licensed out-of-home care setting, including a child placed in the home of a relative or non-related extended family member, and that child is a ward of the court, that referral comes into the CWS agency hotline. The hotline worker enters the referral into CWS/CMS¹, and with the approved protocol as outlined in the CWS/Probation Memorandum of Understanding (MOU)², the referral will be assigned to the Probation Department for the investigation as outlined in the CDSS MPP Division 31-100. The referral shall remain open in CWS/CMS until the Probation Department reports the results of its investigation to CWS.

Upon receipt of the referral, the Probation Department conducts an in-person investigation as specified in MPP Division 31-110 et seq. as outlined in the Department of Justice (DOJ) regulations found at California Code of Regulations Title 11, Article 3, Section 930 that require a CWS worker or probation officer to:

- Determine, from the information provided, whether an in-person investigation is necessary and document that determination. [MPP Division 31-110 et seq.]
- Conduct an immediate investigation if the information indicates imminent danger to a child, or when law enforcement states or the CWS worker/probation officer determines that the child is at immediate risk of abuse, neglect or exploitation. [MPP Division 31-115 et seq.]
- Conduct an in-person investigation within 10 calendar days after the receipt of a referral when it is determined that an in-person immediate investigation is not necessary. [MPP Division 31-120 et seq.]

¹ Attachment "A" contains information on how to create a probation referral inbox.

² The MOU should address cross reporting responsibilies to Community Care Licensing and law enforcement as appropriate and as outlined in ACL No. 05-09.

- Make a referral to the child abuse hotline as required of a mandated reporter, if in the course of an investigation the CWS worker or probation officer suspects that other children have been abused or neglected.
- Complete and send the DOJ Child Abuse Investigation Report form SS8583, on every case that is "determined not to be unfounded" (except allegations of general neglect). [PC 11169 and outlined in MPP 31-501 et seq.] (This form may be obtained at <u>http://ag.ca.gov/childabuse/</u>.) At the same time the report is forwarded to the DOJ, the perpetrator must be notified in writing of this action.

DOCUMENTATION:

As indicated in ACL No. 05-09, California has a fundamental obligation to protect and care for children removed from their homes due to abuse and neglect and, among other requirements, must show a decrease in the percentage of maltreatment of children in foster care. In order to document whether this outcome has been met in accordance with federal requirements and avoid fiscal penalties, it is necessary to track the occurrence of maltreatment of all children who are in out-of home care. To ensure that data for children who are wards of the court is properly tracked, the following actions must be taken:

- When a referral is received at the CWS hotline alleging abuse or neglect of a ward in out-of-home care, a referral is entered into CWS/CMS and assigned to Probation³. The referral remains open in CWS/CMS until Probation has completed the investigation and reports their findings to CWS.
- The Probation Department shall provide to the Child Welfare Agency the results of their investigation. The Probation supervisor is responsible for approving the referral investigation. This report shall include all necessary information required to complete and close the referral⁴.
- Upon receipt of the report from the Probation Department, CWS shall enter the information into CWS/CMS, and close the referral as appropriate⁵. For referral closure purposes, the CWS supervisor is simply approving the referral for closure in CWS/CMS; the Probation supervisor is responsible for approving the investigation and disposition.

³ See footnote 2.

⁴ Attachment "C".

⁵ Attachment "B" gives instructions on how to create a generic probation staff person.

ALL COUNTY LETTER No. 06-15 Page Four

RECORDS RETENTION:

The Probation Department shall maintain a copy of the complete investigation available for possible review:

- A minimum of three years in accordance with MPP Section 23-353 on unfounded cases.
- Ten years on inconclusive or unsubstantiated cases where there is no subsequent report about the same child abuser, or 10 years after a subsequent report, in accordance with PC 11170(a)(3).
- Indefinitely on substantiated cases in accordance with PC 11170(a)(1).

TRAINING:

The CDSS recognizes the need for training of Probation staff regarding this responsibility. Under contract with CDSS, the Resource Center for Family Focused Practice (RCFFP), in consultation with the Chief Probation Officers of California's Training Committee, is currently developing an appropriate curriculum for training Probation staff on this issue. Information regarding specific training sessions will be made available by the RCFFP.

MEMORANDUM OF UNDERSTANDINGS BETWEEN CWS AND PROBATION:

The MPP 29-400, specifies that counties must develop Aid for Dependent Children (AFDC) – Foster Care agreements MOU pursuant to Division 45 and must update them when there are changes in requirements. Therefore, CWS and Probation in each county must modify their existing MOU to specifically speak to the issue of the investigation of allegations of abuse or neglect involving wards in out-of-home care. It is recognized that every county is unique in its needs and demographics. With this in mind, each county Child Welfare Agency and Probation Department is encouraged to develop an MOU that best meets the needs of the children and families they serve, while still accomplishing the goal of gathering and entering appropriate data into CWS/CMS.

The MPP Section 29-400.22, requires the county welfare department to send a copy of any newly executed (or amended) agreement to CDSS within 10 working days of the execution. A fully executed agreement must contain the signatures of both the County Welfare Director and the Chief Probation Officer, and the date of execution.

ALL COUNTY LETTER No. 06-15 Page Five

Copies of the newly executed (or amended) agreements should be sent by September 1, 2006, to:

California Department of Social Services Children's Services Operations Bureau 744 P Street, M.S. 3-90 Sacramento, California 95814

Any questions regarding this ACL should be directed to Nancy Goodman, Manager, Policy Development and Support Unit, at (916) 651-6160.

Sincerely,

MARY L. AULT Deputy Director Children and Family Services Division



All County Letter 06-15 CWS/CMS Data Entry Instructions

Create a Generic Probation in Box Caseload

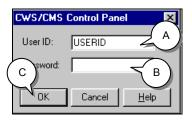
Create a New Caseload

To start the CWS/CMS Control Panel and the Resource Management application, follow these steps:

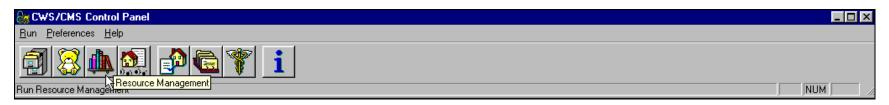
1. From the Windows desktop, double-click the CWS/CMS icon.



2. In the CWS/CMS Control Panel logon window, (A) verify your User ID, (B) type your password, and (C) click the OK button.



3. From the CWS/CMS Control Panel, click the Resource Management application icon.



Click on the County Organization (Green) section. Click the (A) Open Existing Office folder to open the existing CWS office.

| As Resource Management | _ 8 × |
|-------------------------------------|----------------------|
| Eile Edit Ad Associated Window Help | |
| | |
| | |
| | |

Select the County (B) and (C) click OK.

| Select CWS Office Filter | Z C |
|--------------------------|--------------|
| Filter Type | ОК |
| CWS Office | Cancel |
| \frown | |
| | <u>H</u> elp |
| County Sacramento | |
| | |
| | |
| | |
| | |
| | |
| | |
| | |
| | |
| | |
| | |

Click the (A) existing office you wish to open in the Open Dialog Box, and (B) click OK.

| | Open | | | | | | | × |
|------------|------------------------------|---------|---------------|------------------|---------------|----------------|--------|------------------|
| | Select Item to CWS Office | | | ▼ Loan | r I | | | ОК |
| | Open this CV | | | | - | | | Cancel |
| | | County | Office Number | Office Name | Phone # | Contact | Active | New |
| \nearrow | | Sacrame | | Downtown Sacrame | | | | Remove |
| | 2 . | Sacrame | 66.03 | Training | (916)987-2117 | Schimke, Steve | e res | <u>T</u> elliove |
| | | | | | | | | <u>S</u> ort |
| | | | | | | | | Retrieve Data |
| | | | | | | | | |
| | | | | | | | | <u>H</u> elp |
| | | | | | | | | |
| | | | | | | | | |
| | | | | | | | | |
| | | | | | | | | |
| | | | | | | | | |
| | | | | | | | | |

| 🏨 Resource Management - [CWS Office [Child Welfare Services]] | |
|--|--------|
| 🙀 <u>F</u> ile <u>E</u> dit <u>A</u> ction A <u>s</u> sociated <u>W</u> indow <u>H</u> elp | _ 8 × |
| | ý N |

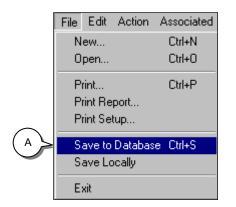
Click the (A) Assignment Unit notebook to open the existing assignment unit. Click the (B) Existing Assignment Unit in the Open dialog box, and (C) click OK.

| Open | | | | | | × |
|--|-----------------------|-------------------|---------------|----------------|--------|--------------|
| Select Item to Oper Assignment Unit | n | ▼ <u>L</u> oad | | | | ОК |
| For this CWS Office | e | | | | | Cancel |
| Local Coun | | Office Name | Phone # | Contact | Active | New |
| 1 🗹 Kings | 1200 Ch | ld Welfare Servic | (916)263-1000 | Supervisor, ER | Yes | Remove |
| | | | | | | Towns to |
| | | | | | | <u>S</u> ort |
| Open this Assignme | ent Unit | | | - 1 | | <u>H</u> elp |
| Local | Name | | apervisor | Phor | | В |
| 1 🗹 Eme | ergency Response Unit | Supervisor, E | :H | (916)263-11 | 37 4 | \sim |
| | | | | | | |
| | | | | | | |
| | | | | | | |
| | | | | | | |
| | | | | | | |
| | | | | | | |
| | | | | | | |

Click the (A) Caseload page tab. Click the (B) plus sign in the Caseload grid, (C) enter the Number/Name of the caseload **(Probation Referral In-Box)** and (D) the Start Date.

| Ī | 🏨 Resource Management - CWS Office [Child Welfare Services] - [Assignment Unit [Emergency Response Unit]] | - D × |
|----------|---|--------------|
| | 🥰 <u>F</u> ile <u>E</u> dit <u>A</u> ction A <u>s</u> sociated <u>W</u> indow <u>H</u> elp | _ & × |
| | | ý N |
| | ID Staff Authority Caseload | |
| В | | ^ |
| \smile | + Number/Name 1 In-box caseload | Ceiling — |
| | 2 Probation Referral In-Box | |
| C | Number/Name Ceiling | _ |
| \cup | Probation Referral In-Box . Assignment In Box Please name the Caseload: | |
| D | Start Date End Date | |
| | | |
| | | |
| | | • • |
| | Ready CWS Office [Child Welfare Services] -> Assignment Unit [Emergency Respo | onse Unit] |

Click the (A) File drop-down menu, and select Save to Database.



The new caseload will automatically be assigned to the supervisor of the assignment unit unless you denote otherwise. You will be able to assign the Probation Referrals to the new caseload in Caseload Management or in Client Services.



All County Letter 06-15 CWS/CMS Data Entry Instructions

Create a Generic Probation Officer Staff Person Notebook

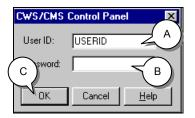
Create a Staff Person

To start the CWS/CMS Control Panel and the Resource Management application, follow these steps:

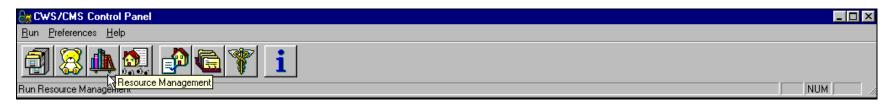
1. From the Windows desktop, double-click the CWS/CMS icon.



2. In the CWS/CMS Control Panel logon window, (A) verify your User ID, (B) type your password, and (C) click the OK button.



3. From the CWS/CMS Control Panel, click the Resource Management application icon.



Click on the County Organization (Green) section. Click the (A) Open Existing Office folder to open the existing CWS office.

| 🔒 Resource Management | |
|--------------------------------------|----------------------|
| File Edit Aq A ssociated Window Help | |
| | |
| | |
| | $\overline{\langle}$ |

Click the existing office you wish to open in the Open Dialog Box, and (C) click OK.

| | 0 | pen | | | | | | | | |
|---|---------------|----------|--------------------|---------------|--------------------|---------|----------------|--------------------------------|--------|------------------|
| | | | to Open | | | | | | | ок С |
| | CW: | S Office | e | | • | Load | | | | |
| | Oper | n this C | WS Office | | | | | | | Cancel |
| В | | Local | | Office Number | | ce Name | Phone # | Contact | Active | New |
| | $\frac{1}{2}$ | | Sacrame Sacrame | | Downto Training | | | Woods, James Schimke, Steve | | Remove |
| | | | Jacianie | 00.05 | T TON IN 19 | ļ | [[010]007-2117 | JCHIINKE, JIEVE | 165 | <u>11</u> 011070 |
| | | | | | | | | | | <u>S</u> ort |
| | | | | | | | | | | Retrieve Data |
| | | | | | | | | | | |
| | | | | | | | | | | <u>H</u> elp |
| | | | | | | | | | | |
| | | | | | | | | | | |
| | | | | | | | | | | |
| | | | | | | | | | | |
| | | | | | | | | | | |
| | | | | | | | | | | |
| | | | | | | | | | | |

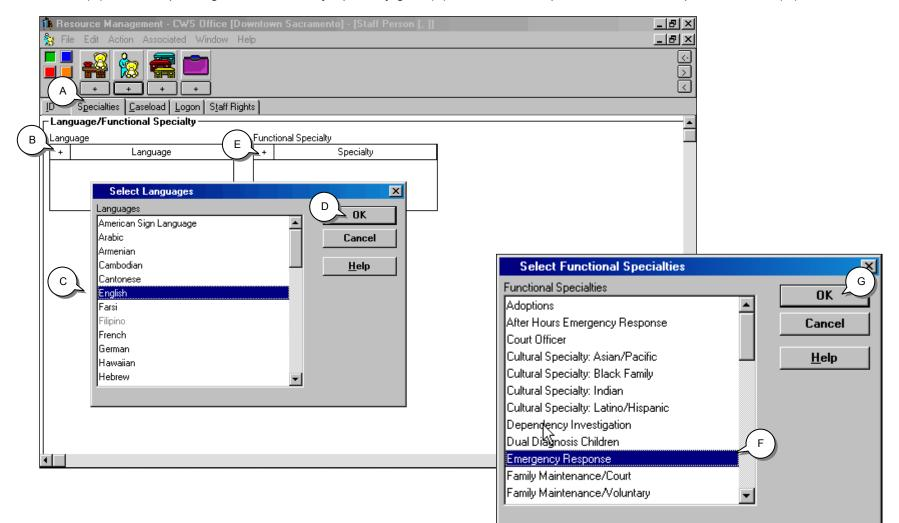
Use the (A) Create a New Staff Person Folder to input a new staff person. Click the (B) Existing Office in the New dialog box, and (C) click OK.

| n Resource Management - [CWS Office [Downtown Sacramento]] | _ 8 × |
|--|-------------|
| 🙀 File Edit Action Associated Window Help | <u>_8×</u> |
| | ی ک ح |
| | |
| Agency Select Item to Create | _ |
| Child Welfare | |
| Department/Di For this CWS Office | |
| Child Prote B Local County Office Number Office Name Phone # Contact Active Sort | |
| Office Name 1 Sacrame 66.03 Downtown Sacrame (916)587-2127 Yes | |
| Downtown Sa | |
| Office Number | |
| 66.03 | |
| | |
| | |
| | |
| Geographic Re | |
| | |
| | |
| | |
| | |
| | |
| | |
| | • |
| | ▶ |

Complete all mandatory and known fields on the ID page of the Staff Person Notebook.

| 🏨 Resource Management - CWS Office [Downtown Sacramento] - [Staff Person [Probation Officer, Sacramento]] | |
|---|---|
| 🗞 File Edit Action Associated Window Help | |
| | |
| ID Specialties Caseload Logon Staff Rights | |
| _ Identification | |
| Prefix First Middle Last Suffix Sacramento Probation Officer | |
| Primary Phone Ext Start Date End Date [916] 275-4735 Telecommuter 06/01/2006 Image: Comparison of the start of | ~ |
| 800 J Street, Sacramento, California 95810- | |
| Availability/Location Description | |
| | |
| | |

Click the (A) Specialties Page tab. (B) Click the plus sign in Language grid, (C) select the language the staff person speaks, and (D) click OK. (E) Click the plus sign in Functionality Specialty grid, (F) select the staff person's functional specialties and (G) click OK.



Click the (A) Logon Page tab. Click the (B) plus sign in the Logon Information grid, (C) select the Domain, (D) enter the Password, and (E) click OK. When the Logon Configuration dialog box appears (F) click OK.

| | 🏨 Reso | urce | Manage | ement - C'w | /S Offic | e (Downto | wn Sacramento | - [Staff Person [f | Probation Officer, | . Sacramento]] | |
|---|--|-----------------|--------|--------------------|----------------------|------------|--|--------------------|--------------------|----------------|---|
| | 훯 File | Edit | Action | Associated | Windo | w Help | | | | | |
| | | + | | | + A |) | | | | | |
| | | Specia Infor | mation | aseload <u>L</u> o | gon i s e | ir hights | | | | | |
| В | \ <u>-</u> | | | on ID | 9 | itart Date | End Date | | Domain | | |
| | | _ | | | | | | | | | |
| | | | Creat | e Logon ID | | | | × | Logon Co | nfirmation | × |
| | Create Logon ID Staff Person A Logon ID A Logon ID Will be created for Name Probation Officer, Sacramento County Sacramento D Creating a Logon ID may take a few minute E OK | | | | | | Domain/Passwo Vease select the D n initial password f Domain CWS6001A Password bud1bud s. <u>H</u> elp | omain and specify | Name | | _ |
| - | | | | | | | | | F | OK | |

(A) Click the Staff Rights page tab. (B) Click the plus sign in the Staff Rights grid to enter the staff person's privileges and authorities.

Complete all mandatory and known fields on this page.

| dis Re | esource | Manage | ement - I | C₩S | Office | [Downtowi | n Sacramento] | - [Staff Pe | erson | Probation | Officer, | Sacramento]] |
|-------------|-----------|-----------|-----------|--------|----------------|-------------|-----------------|-------------|---------|-------------|----------|--------------|
| <u> 🎇</u> F | iile Edit | Action | Associa | ited N | Nindow | Help | | | | | | |
| | | | | | | A | | | | | | |
| ĪD | _ | | aseload 🗎 | Logon | S <u>t</u> aff | Rights | | | | | | |
| _ Sta | ff Right | s ——— 2 | | | | | | | | | | |
| | | | | Cat | egory | | | | | | ilege | |
| | Access | Authority | | | | | 0 | WS Case M | lanager | ment System | | |
| | | | | | | | | | | | | |
| Cate | egory | | | | | ilege | | | _ | | | |
| Act | cess Auth | ority | | • | | /S Case Mar | nagement System | - |] | | | |
| _ _ Le | evel of A | uthority | ı —— | | | | | | 1 | | | |
| | ser | | | | T | | | | | | | |
| | | | | | | | | | | | | |
| | | | | | | | | | | | | |
| | | | | | | | | | | | | |
| | | | | | | | | | | | | |
| | | | | | | | | | | | | |
| | | | | | | | | | | | | |

Saving to Database

From the File drop-down menu, select **Save to Database** and click **Exit CWS/CMS**.

Create a Generic Probation Officer Staff Person Notebook

Data Fields to Complete a Referral

| A. Data needed to create a Referral in the CWS/CMS Application. | | |
|---|--|---|
| Data Fields | Possible Data Values | Description |
| Date | | The DATE the referral is received alleging a ward of the Court was abused in Foster Care. |
| Time | | The TIME the referral was received. |
| Report Method | E-Mail Fax In-Person Telephone Written | How the referral was reported. |
| Referral Name | | Please refer to county CWS policy. |
| Common Address Informa | ition: | |
| Street No Street Name City State Zip Phone County | | The primary residence for the referral, i.e., the alleged victim's address and/or client's address. |
| Reporter Information: | | |
| Unknown OR First Name Last Name Street City State Zip Code Phone Agency Name | | Information about the person who reported the referral to the Probation Dept. |
| Relationship to Referral | | The reporter relationship to the referral clients. Such as aunt, brother, daycare, etc. |

ATTACHMENT C

| Client Information: | Client Information: | | | | |
|---|--|--|--|--|--|
| First Name Last Name Gender DOB SSN Lang. Ethnicity | | The people involved in the referral such as the alleged victims will be entered into CWS/CMS as clients. | | | |
| Client's Name type | Legal AKA Doe Maiden | | | | |
| Allegation Information: | | | | | |
| Alleged Victim(s) | | The name of each alleged victim. | | | |
| Alleged Perpetrator(s) | | The name of each alleged perpetrator. | | | |
| Abuse Category | At Risk, sibling abused Caretaker/Absence/Incapacity Emotional Abuse Exploitation General Neglect Physical Abuse Sever Neglect Sexual Abuse Substantial Risk | The type of abuse that was alleged. | | | |
| Perpetrator Type | Perpetrator Perpetrator-SCP/Residential Facility Staff Perpetrator Not Identified | Whether the alleged perpetrator is a substitute care provider or identified. | | | |

ATTACHMENT C

| Data Fields | Possible Data Values | Description | |
|---------------------------|--|---|--|
| Placement Facility Type | County Shelter/Receiving Home Court Specified Foster Family Agency Foster Family Agency Certified Home Foster Family Home Group Home Guardian Home Relative/NREFM Home Small Family Home Tribe Specified Home | The type of placement home. | |
| Occurrence Information | • | The DATE the alleged abuse started. | |
| Start Date | | | |
| Cross-Report Information: | | | |
| Date | | The DATE the Probation Dept. received or routed the Suspected Child Abuse Report. | |
| Staff Person | | The STAFF PERSON who filed the Suspected Child Abuse Report. | |
| County | | The COUNTY the Suspected Child Abuse Report was filed in. | |
| Law Enforcement Agency | | The LAW ENFORCEMENT AGENCY the Suspected Child Abuse Report is filed with. | |
| Community Care Licensing | | Was the Suspected Child Abuse Report sent to CCL? If so, which office? | |
| County Licensing | | Was the Suspected Child Abuse Report sent to County Licensing? If so, which office? | |
| District Attorney | | Was the Suspected Child Abuse Report sent to the D.A.? If so, which office? | |
| Determine Response Infor | Determine Response Information: | | |
| Decision | Evaluate Out Immediate 10 day 3 day 5 day | Probation Department's decision in regard to the response time to the referral. | |
| Rationale | | Why the referral was evaluated out. | |
| Agency Referred To | | Did probation make a referral to another agency? If so, which agency? | |

B. Data needed to complete a Referral in the CWS/CMS Application.

| Contact Information: | | |
|--|--|--|
| Staff Person | | The Probation Officer that investigated the referral and made contact with the alleged victim and the alleged perpetrator. |
| Start Date | | The DATE the Probation Officer made contact with alleged victim and the alleged perpetrator. |
| Data Fields | Possible Data Values | Description |
| Contact Purpose | Investigate Referral | |
| Method | E-Mail Fax In-Person Telephone Written | How the Probation Dept. contacted the alleged victim and the alleged perpetrator. |
| Location | Court CWS/CMS Office Home In Placement Other School | Where the Probation Dept. contacted the alleged victim and the alleged perpetrator. |
| Status | ScheduledAttemptedCompleted | Was the contact with the alleged victim and the alleged perpetrator scheduled completed or attempted? |
| Participants | | Names of people that participated in the contact. |
| Contact Party Type | Attorney Child Collateral Other Contact Parent-Guardian Reporter Service Provider Sub Care Provider | Each contact participants relationship or role in regard to the referral. |
| Narrative description of the investigation | | Typed description of the investigation in a Word Document. |
| Allegation conclusion | InconclusiveSubstantiatedUnfounded | |

| Cross-Report Information: | | |
|---------------------------|--|---|
| Date | | The DATE the Probation Dept. received or routed the Child Abuse Investigation Report. |
| Staff Person | | The STAFF PERSON who filed the Child Abuse Investigation Report. |
| DOJ | | Was the Child Abuse Investigation Report routed to the Dept. of Justice? |
| County | | The COUNTY the Child Abuse Investigation Report. was filed in. |
| Law Enforcement Agency | | The LAW ENFORCEMENT AGENCY the Child Abuse Investigation Report. is filed with. |
| Community Care Licensing | | Was the Child Abuse Investigation Report sent to CCL? If so, which office? |
| Data Fields | Possible Data Values | Description |
| County Licensing | | Was the Child Abuse Investigation Report sent to County Licensing? If so, which office? |
| District Attorney | | Was the Child Abuse Investigation Report sent to the D.A.? If so, which office? |
| Closure Information: | | |
| Closure reason date | | The DATE the referral was closed by the Probation Dept. |
| Closure Reason | Child Appears On Linked Referral Child Does Not Exist Child Emancipated/Reached Majority Child Not at Risk Child Not Involved in Incident Child Placed for Adoption Child Unrelated to Family Contact Attempted, Can't Locate Loss of Contact With Child Situation Stabilized | The reason the referral was closed. |